Tester 1006 **TESTER 1006**

available with certification • EAC



General information

PVS12420211210

The Tester 1006 has a simultaneous control function of up to 4 load cells in any weighing system, upload and download function for programming the DAT and MC 302 series instruments, but it can also be used as a Calibrator and Peak detector. It is very useful for the correct mechanical installation and for fault diagnosis. The Tester 1006 is supplied as standard with cable for connection to our junction boxes / sum mod. CEM 4 / C and CGS 4 / C. Simultaneous display of the signal of each individual load cell allows to control the entire weighing system, weight distribution, overloads, faulty cells and faulty connections. OUT OF PRODUCTION. Pavone systems provides a new version of Tester 1006: Tester 1008.

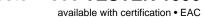




Technical Manual: tester-1006_en.pdf

All indicated data may be changed without notice.
All the measures indicated are expressed in millimeters (mm







Technical specifications

PVS12420211210

Measuring range:	-3,9 ÷ +3,9 mV/V	
Full scale non-Linearity:	<0.01 % full scale	
Gain drift:	<0.001 % of full scale/°C	
Display:	Graphical 3 "	
A/D Converter:	24 bits	
Internal Resolution:	> 16,000,000 points	
Trasducer input voltage:	5 Vdc / 60 mA (max 4 350 Ohm load cells in parallel)	
Degree of protection:	IP54	
Visible resolution (in divisions):	50000	
Divisions value (adjustable):	x1, x2, x5	
Decimal figures range:	0 ÷ 3	
Temperature range:	-10 ÷ +50 °C (max 85% humidity without condensation)	
Storage temperature:	-20 ÷ +70 °C	
Power supply:	4 AA batteries - Power consumption 5 W	
Weight:	500 g	
Accuracy full scale:	0.033 % full scale	
Impedance:	350 ÷ 700 Ohm, 300 ÷ 4500 Ohm	
Load cells connection:	25-pin D-sub connector and cable length 2m	
Power consumption:	125 ÷ 190 mA	
Input signal cells:	-3 ÷ +20.3 mV	
Voltage power cell:	3 ÷ 12 Vdc	
Connection to the instruments:	25-pin D-sub connector and cable length 0.5 m	


All indicated data may be changed without notice. All the measures indicated are expressed in millimeters (mm)

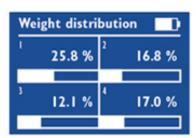





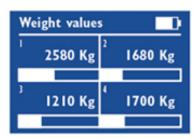


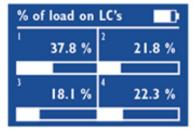
Display visualization











Stored mV/V	signal		
File: CFG13			
mV/V +0.304	mΨ	+1.504	
Vin +4.95	Vin +4.95 GW		
Press C Key to exit			

All indicated data may be changed without notice. All the measures indicated are expressed in millimeters (mm).



